
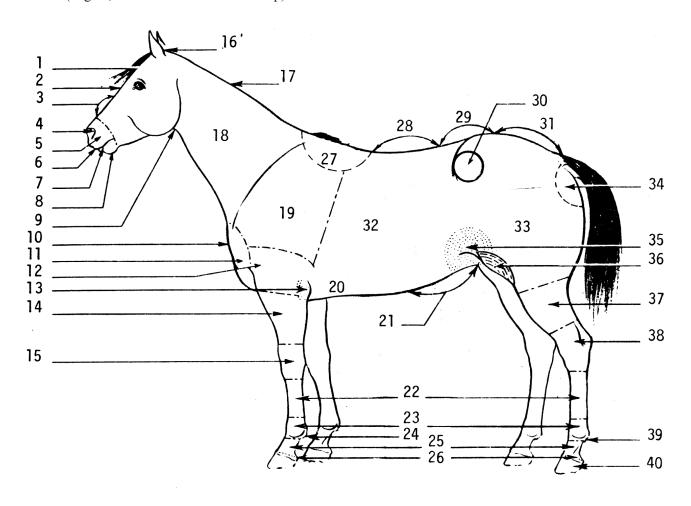


406-120

## Horseless Horse Project Unit 1 Introduction to the Horse




Name	Age	Club Year
Address		
County Or City		
Name Of Club		
Name Of Leader		_ Years In 4-H
Date Project Began	Ended	




1	11	21	31
2	12	22	32
3	13	23	33
4	14	24	34
5	15	25	35
6	16	26	36
7	17	27	37
8	18	28	38
9	19	29	39

10.\_\_\_\_\_\_ 20.\_\_\_\_\_ 30. \_\_\_\_\_ 40. \_\_\_\_


BAY



PALOMINO



CHESTNUT



C. Name four feeds for the horse. (Example	e: Hay)		
1		3	
2		4	
D. Name four uses for the horse. (Example	e: Trail Riding)		
1		3	
2		4	
E. Name four breeds			
1	_ Draft Horse	3	Light Horse
2	Pony	4	Light Horse
F. Watch one horse movie.			
Name of movie			
Date			
G. Sign this Record and turn it in to your 4	-H Leader or Ex	tension Agent	
		Name)	
	(Da	nte)	_

## **Directions:**

This project is a short-term project open to 4-H members ages 9-10, with or without horses. It is suitable for large groups, school clubs, etc. The project should be completed in two to four meetings. Program and activities may be expanded according to need and interest. Members must complete all sections (A-G) and turn in the record for completion. Members are encouraged to enroll in the next logical project level—Horses are Fun.